

# MONTHLY MEMBERSHIP PROGRESS REPORT

## District 20 Y1

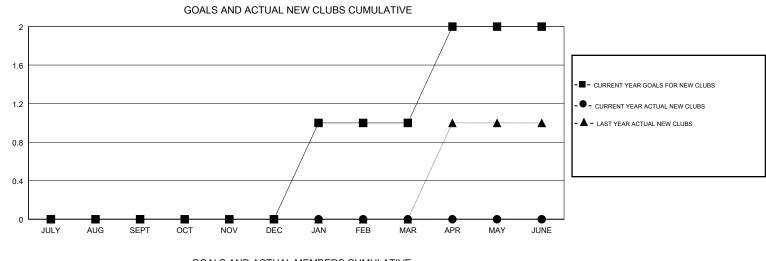
Results as of: 06/30/2018

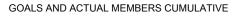
#### GMT: MAHESH CHITNIS

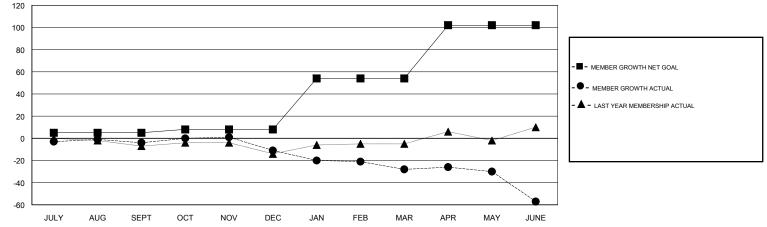
### LOCATION NEW YORK

#### GMT CA

Clubs RESULTS FOR 2017-2018				Members RESULTS FOR 2017-2018			
JULY/AUG/SEPT	0	0	0	JULY/AUG/SEPT	5	13	16
OCT/NOV/DEC	0	0	0	OCT/NOV/DEC	3	27	33
JAN/FEB/MAR	1	0	1	JAN/FEB/MAR	46	32	46
APR/MAY/JUNE	1	0	1	APR/MAY/JUNE	48	45	70







DROPPED CLUBS: 2		30 CLUBS OF 45 ADDED 1 OR MORE NEW MEMBERS	GENDER DISTRIBUTION   MALE 773 (69.70%)   FEMALE 336 (30.30%)	
DROPPED MEMBERS			Women Percentage Fiscal Year Goal: 30%	
DECEASED	18	CLICK HERE FOR CUMULATIVE	TOTAL FAMILY UNIT MEMBERS	
CLUB CANCELLED 11		MEMBERSHIP DATA		
OTHER	136		FAMILY MEMBERS PAYING HALF DUES	0
TOTAL	165			